
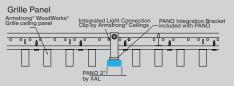
PANO 2" WOODWORKS® GRILLE CLASSIC



PERFORMANCE

- Lengths coordinates with Woodworks® Grille ceiling panel
- Up to 109lm/W
- High performance opal cover
- Remote mountable LED driver
- Damp rated

WoodWorks® Grille Ceiling System Integration



REMOTE MOUNTING

Quick and easy electrical connection

REMOTE MOUNTING





link to page

ARMSTRONG CEILING TYPES WARM, AESTHETIC ROOMS

WT5 - WOODWORKS® GRILLE TEGULAR 15/16



WLS - WOODWORKS® GRILLE SOLID WOOD PANELS



WT5 - WOODWORKS® GRILLE TEGULAR-VERTICAL SLATS



WLV - WOODWORKS® GRILLE VENEERED PANELS



Armstrong









Catalog Number Example

PANO2-WWG-WH-PS-OP-27K-C80-UNV-010V-0425LF-ST-08FT

A RANGE

PANO 2" PANO 2

VOLTAGE

120V / 277V U N V

B CEILING TYPE

WoodWorks® Grille WWG
please contact your Armstrong* ceilings
rep for the Integrated Light Connection
Clip for the specified ceiling type

DIMMING

0-10V 1%	0 1 0 V
Lutron EcoSystem	LES1
Quantum, Vive, GRAFIK Eye,	
HomeWorks	
Power over ethernet	POEC
consult customer service for co	ompatibility
Custom dimming	XXXX
consult customer service for co	ompatibility

G COLOR

White	WH
Black	BL

OUTPUT LM/FT

275 lm/ft 100% ↓	0275LF
425 lm/ft 100% ↓	0425LF
600 lm/ft 100% I	06001F

O POWER FEED LENGTH

4' standard integrated	PS
10' medium remote option	PM
30'long remote option	PL

power feed distance denotes secondary wiring from detachable driver box to fixture; driver box comes with a 6ft conduit for primary wiring

CIRCUIT / EM

Single circuit	,
* leave blank	

(1) LENS

HP opal cover	OP
HE ODAI COVEI	O F

SHAPE / PATTERN

(1) DIMENSIONS IN FT

4' fixture

6' fixture

Linear / straight	SI
-------------------	----

04FT

06FT

G CCT

2700 K	2 7 K
3000 K	3 0 K
3500K	3 5 K
4000 K	4 0 K
Custom CCT	XXK

8' fixture

fixture replaces full length of ceiling panel; please see table on next page and fixture length dimensions

(CRI

CRI > 80	C80
CRI > 90	C90

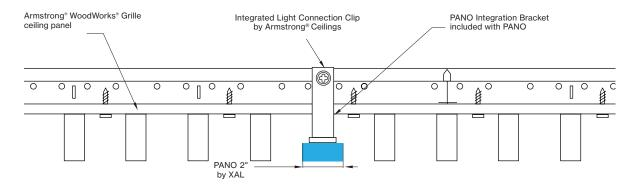
Technical data

	SIZE TYPE	LED COLOR TEMPERATURE	INPUT WATTS	DELIVERED LM TOTAL	LIGHT DISTRIBUTION	DELIVERED LUMEN DIRECT	OPTICAL EFFICIENCY	LUMINAIRE EFFICACY
PANO 2"								
e LED	8' opal	40K	20.3 W	2200lm	100% down	2200 lm	70%	108 lm/W
-21 ED	Olonol	401/	01 0 W	24001	1000/ day	24001	70.0/	1 00 lm /\/
e² LED	8' opal	40K	31.2 W	3400lm	100 % down	3400 lm	70%	109 lm/W
e ²⁺ LED	8' opal	40K	44.7 W	4800 lm	100% down	4800 lm	70%	107 lm/W

for 27 K, 30 K or 35 K multiply Im value by 0.96

WoodWorks® Grille Ceiling System Integration

(for more ceiling options, please see CEILING OPTIONS pages)



Available lengths for ceiling types

CEILING TYPE	2FT	4FT	6FT	8FT
WoodWorks® Grille Tegular %16	23.375"	47.375"	n/a	n/a
WoodWorks® Grille Tegular 15/16	23"	47"	n/a	n/a
WoodWorks® Grille Classic	23"	47"	71"	95"
WoodWorks® Grille Forte	*23"	47"	71"	95"
WoodWorks® Linear Solid Wood panels	*23"	*47"	*71"	95"
WoodWorks® Linear Veneered panels	*23"	*47"	*71"	95.25"

^{*}Woodworks ceilings are not available in this length. Wood panels need to be cut in the field to fit this length.

INTEGRATED LIGHT CONNECTION CLIP

Armstrong® Ceilings Integrated Light	visit
Connection Clip	<u>armstrongceilings.com</u> /linearlighting

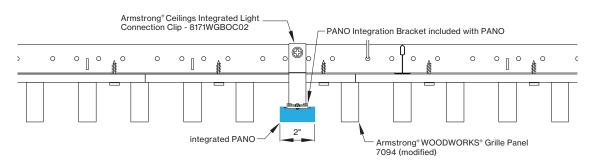
please contact your Armstrong Ceilings rep


WoodWorks® ceiling systems

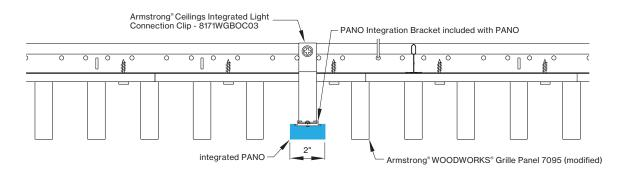
XAL PANO is only approved for Armstrong® WoodWorks Grille Tegular 9/16, WoodWorks Grille Tegular 15/16, WoodWorks Grille, WoodWorks Linear Solid Wood panels and WoodWorks Linear Veneered panels ceiling systems. Refer to armstrongceilings.com for installation instructions related to the ceiling products.

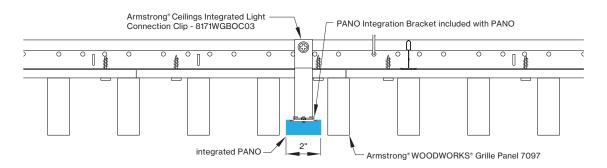
WWG - ARMSTRONG® WOODWORKS® GRILLE PANELS

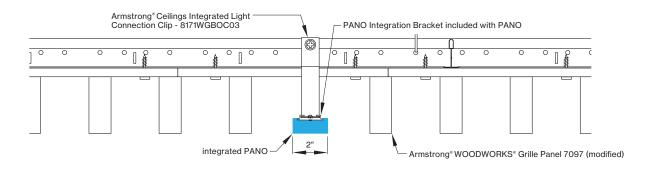
VVC



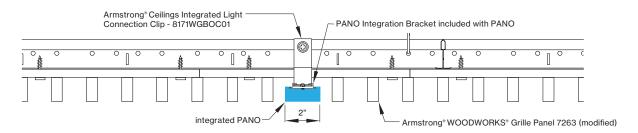


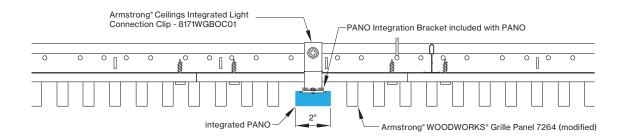


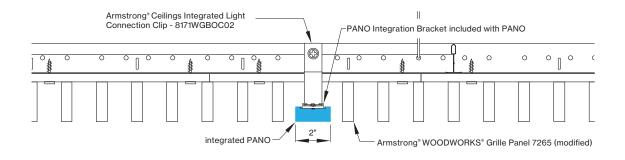


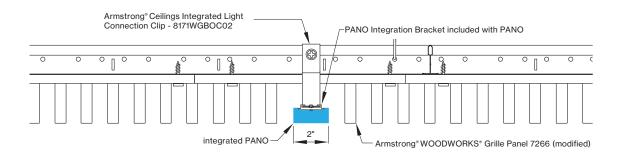


WWG - ARMSTRONG® WOODWORKS® GRILLE PANELS cont'd









PANO mounting instructions

Get access to the PANO mounting instructions faster by scanning the QR code.

https://www.xalusa.com/resources/cut-sheets/pano

